

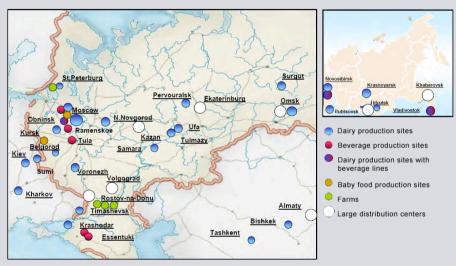
Wimm-Bill-Dann at a Glance...



Logistical System Overview

Network Includes 15 Warehouses

- 1 Production Warehouse
- 2 Production/Trade Warehouses
- 5 Trade Warehouses
- 1 Store Warehouse
- 2 Railway Stations
- 3 Refrigerator Warehouses
- 1 Key Client Warehouse



Daily Shipping Requirement Averages 25-30 Trucks

23 European Pallet Capacity

Production Assortment Consists of 200 Products with Different...

- Trade Marking
- Testing
- Packaging

Project Objectives

- Automate the Product Distribution Process
- Reduce Costs of Production
 Distribution System for Regional
 Moscow Warehouses
- Visualization of Day-to-Day Planning for Production Distribution System



Project Tasks





- Maintain Trade Warehouse Product Mix in Accordance with Sales Forecasting
- Product Distribution from Production Warehouses
- Optimize Truck Utilization and Planning

Requirements

Planning Time cannot Exceed 1 Hour



 Distribution Model must match Real Processes

Project cannot Exceed 3 Months



The Project Constraints

Incomplete Links to other Processes, like...

- Sales Planning
- Production
- Product Distribution in other Regions

Transport

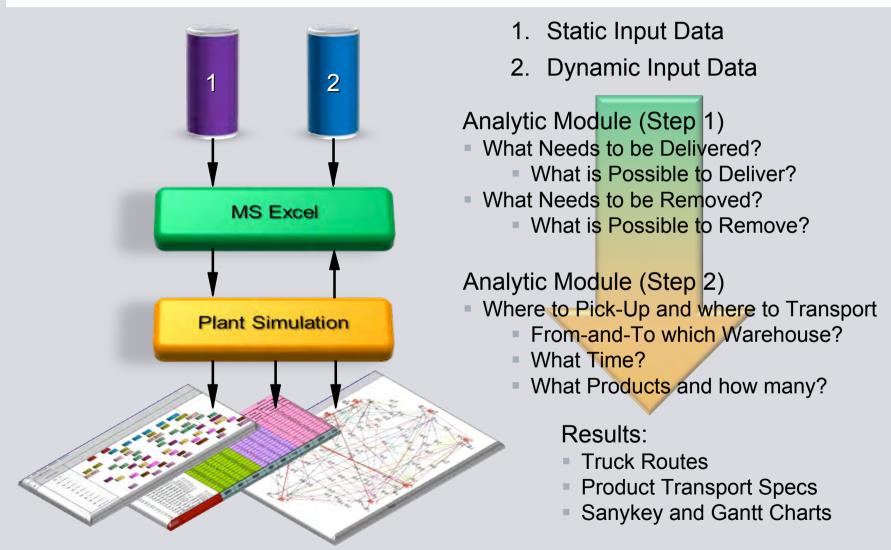
- Average Rates were Adopted
- Rate of Run from Garage not taken into Account
- Forwarder Presence/Absence Dependence of Routs not taken into Account

The warehouse fullness operative data absence – an experienced in the product distribution specialist had to carry out some operations

The comfortable user interface was lacking

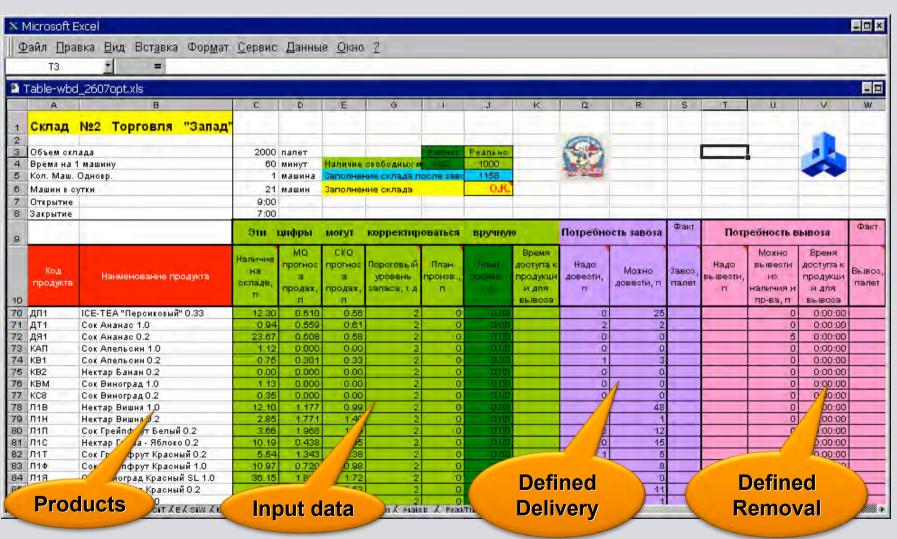


Project Structure





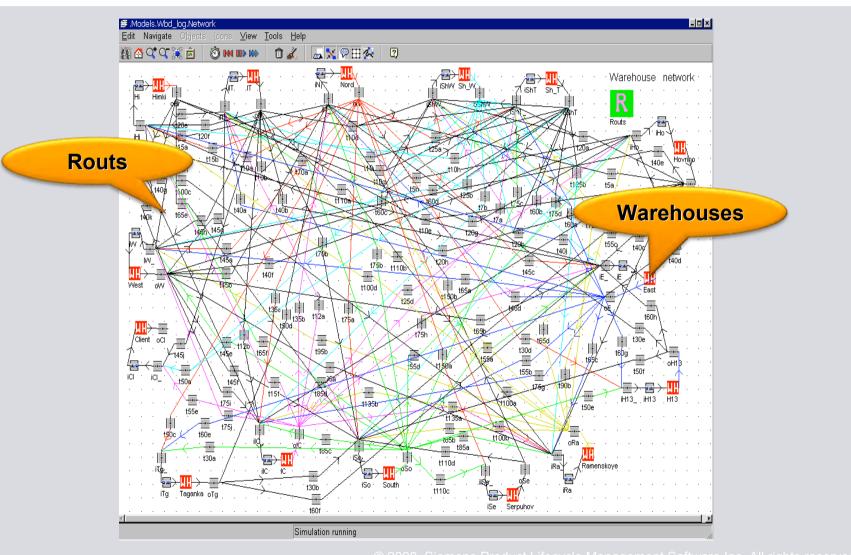
User Interface at the Analytic Module



© 2008. Siemens Product Lifecycle Management Software Inc. All rights reserved

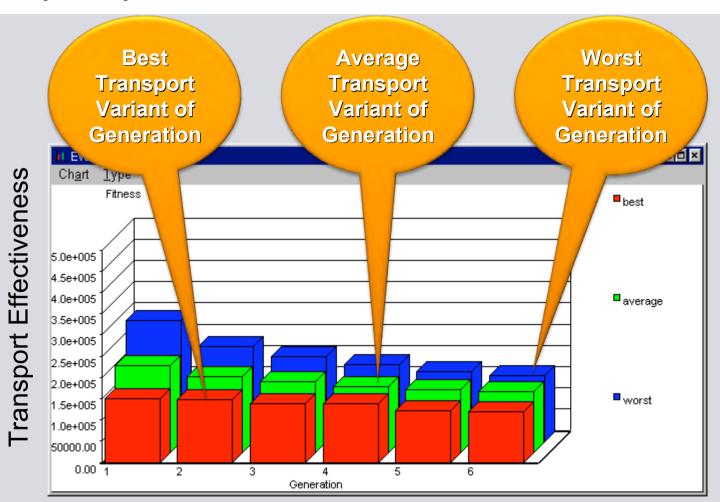
Logistic Network Model in Plant Simulation





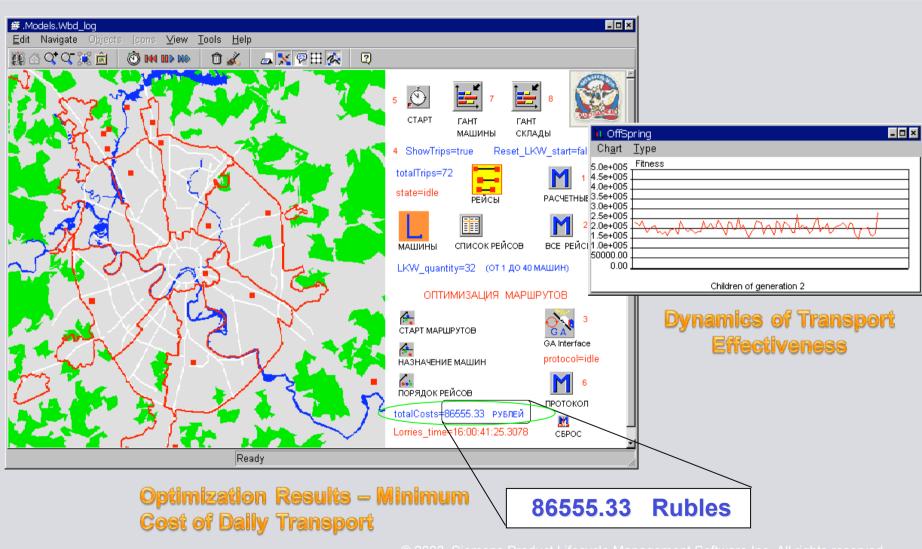
© 2008. Siemens Product Lifecycle Management Software Inc. All rights reserved

Transport Optimization



Transport Variant Generations

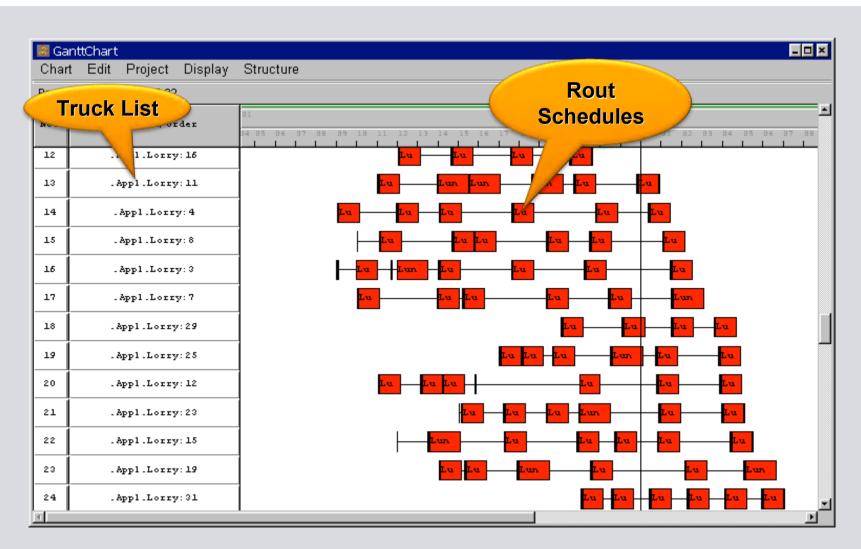
Daily Transport Optimization



2008. Siemens Product Lifecycle Management Software Inc. All rights reserved

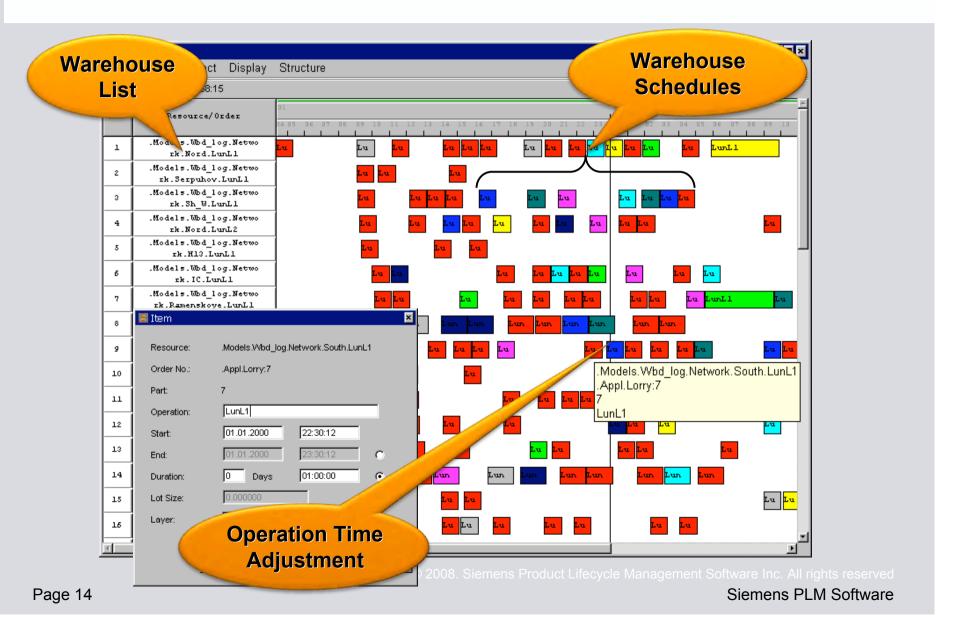


Truck Orders and Work Schedules



Warehouse Operations Schedule

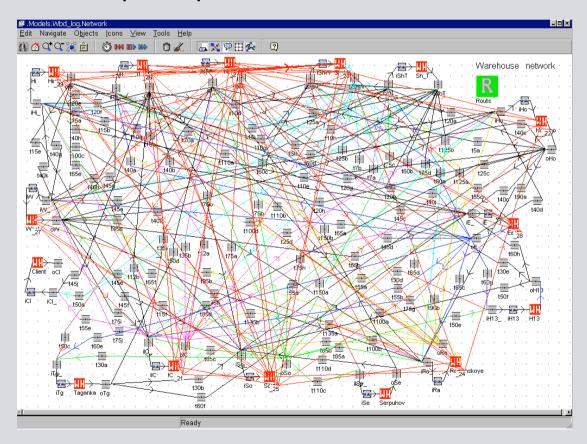




Transport Operations Sankey Diagram



Data Collection and Visualization of the Intensity of Transport Operations between Warehouses




Results Actual Transport Operations 1-day/60 loads

SIEMENS

Manual:

Trucks - 27 trucks
Time - 38 hours
Costs - 75770 Rubles




Surprise Benefit
A bottleneck was
detected at the Himki
railway station,
indicating it could not
handle the 12 manually
schedule deliveries.
(work time 9PM – 8AM,
1 unload per hour
maximum)

Plant Simulation:

Trucks - 20 trucks

Time - 27 + 6 hours

Costs - 67747 Rubles



1 Day Transport Economy:

Reduction of needed trucks - 7 trucks Reduction of transport time - 5 hours Reduction of Costs - 8023 Rubles (10,6%)